

Weather Proof & Vandal Resistant Color Dome Camera with Low-Light B/W Mode



Panasonic

24-hour outdoor surveillance with a single unit.





Introducing a powerful all-in-one dome camera-designed for outdoor installations.

The integrated housing design is perfect for all weather outdoor use. It features color camera with a 22x zoom lens, high-speed panning table, our exclusive Super Dynamic II technology and day/night operation, crisp clear images with 510 lines of resolution, Pix sens up function delivers black-and-white images in as little as 0.03 lux (0.003 fc) of light conditions.

The Panasonic weather proof color dome camera; WV-CW864A is ideal for a variety of applications including outdoor parking lots, theme parks, shopping malls, airports, train stations and highways.

For all-weather outdoor use

Resistant to rain.

The WV-CW864A model meets the IP66 international standard. The camera can be installed under building eaves, external walls, rooftops and many other locations.



Resistant to temperature changes.

A fan and heater are incorporated in the housing providing an operating temperature range of -30°C to +50°C (-22°F to +122°F).

Resistant to direct sunlight.

The optional Sun Shield WV-7176 is available for locations exposed to direct sunlight.

Super Dynamic II Function

With Super Dynamic II. backlighting is no problem

With a 64 times dynamic range, Panasonic's proprietary Super Dynamic II processing yields clear images even in high-contrast or backlit lighting situations.

Set the lens aperture to the bright section, and the dar section is invisible

Set the lens aperture to the dark section, and the bright



day/night 24-hour Surveillance

Automatic selection of color or B/W modes enables surveillance at night.

- 1=

Panasonic

When darkness falls, the camera automatically switches from color mode to B/W mode, increasing sensitivity. Color mode is automatically restored when daylight arrives, ensuring perfect surveillance for both day and night. The mode selection can be set to either automatic or manual operation.

Day (Color mode)



Minimum illumination is 0.03 lux (0.003 fc)

at B/W imaging. with Pix Sens Up, Sens Up Off (AGC High)

The minimum illumination needed is 1 lux (0.1 fc) for color mode and 0.03 lux (0.003 fc) for B/W mode. A clear surveillance image is assured even under poor lighting conditions.

Powerful specifications ensure high reliability.

High-speed panning at 300 degrees/sec.

The maximum panning speed of 300 degrees/sec quickly captures an object. The range of surveillance is 360 degrees in the horizontal direction (endless panning) and 190 degrees in the vertical direction (one-motion panning)



Return to Pan Function.

Returns back to auto pan after manual pan is completed.

Maximum 64 preset positions.

A press of a key on the controller enables the selection of preset positions.

The image hold function eliminates screen blurring.

Video image signals, control data, synchronization signals (VD2), and alarm signals The image immediately before the position selection is stored and displayed until the can be transmitted with one coaxial cable. The cable can be extended up to 900 m selection of preset positions has been completed. The screen blurring that occurs (3.000 feet). In addition, RS-485 data communication is also possible, enabling use with conventional cameras during panning is eliminated, ensuring clear, well-defined over extended distances and for the expansion of system devices. images during monitoring.

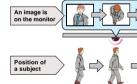
Versatile functions designed for user-friendliness.

Horizontal resolution of 510 lines (High) for color imaging.

The employment of a 768 (H) x 494 (V) mm, 1/4-type CCD enables high picture quality with extended specifications.

Digital Flip Function.

The top and the bottom of the image can be reversed through digital processing when the camera pans 135 degrees in the vertical direction. Since the camera continues to pan to 185 degrees, an object passing directly under the camera can be tracked continuously



Privacy Zone Masking Function. Any portion of the surveillance image can be masked on the screen, preventing any



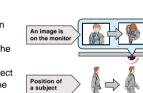
SYSTEM EXAMPLES 1 WV-CW864A x 2 LAN/WAN V ÷ ÷ ÷ D •... WJ-NT10 8 8

Digital signal technology allows images with high contrast to be seen on screen



Night (B/W mode) at low-light condition





infringement of privacy

WV-CS854B x 2



220x Zoom magnification.

The combined use of a 22x optical zoom lens and the 10x electronic zooming function provides a maximum magnification of 220x



Alarm Inputs and Outputs enable the control of external devices.

The output connector features 4 alarm inputs and 2 alarm outputs. Each alarm signal can operate under preset positions and zooming functions. External devices, such as a digital disk recorder and a VCR, can also be controlled for recording.

Ready for use with a single coaxial cable and RS-485.

Motion Detector Function.

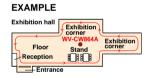
The motion detector output sends alarm signals to external devices when movement is detected within a surveillance area. Connections to a recording system (VCR, DVR), are also possible





Patrol Learn Function Stores/ **Reproduces Manual Operations.**

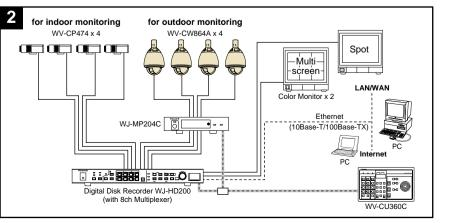
Camera operations, such as panning or zooming, that were once manually performed can be reproduced at the flip of a switch.





Camera IDs can be displayed using characters. Up to 16 characters and symbols can be displayed on the monitor.





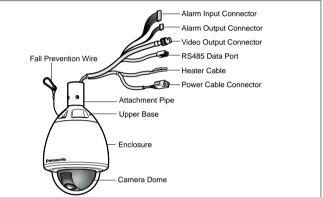
OPTIONAL COMPONENTS



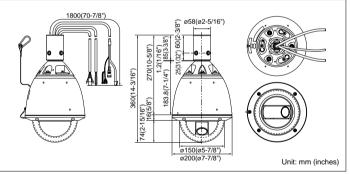
SPECIFICATIONS

SPECIFICATIONS			
Model No.	WV-CW864A		
Effective Pixels	768 (H) x 494 (V)		
Scanning Area	3.65 mm (H) x 2.74 mm (V), 1/4-type CCD		
Synchronization	Internal/Line-lock/Multiplexed Vertical Drive (VD2)		
Horizontal Scanning Frequency	15.734 kHz		
Vertical Scanning Frequency	59.94 Hz		
Video Output	1.0 V[p-p] NTSC composite/75 Ω		
Horizontal Resolution	510 lines at color (High), 480 lines at color (Normal), 570 lines at B/W mo		
Vertical Resolution	more than 350 lines at center		
Signal-to-Noise Ratio	50 dB (AGC Off, weight On)		
Minimum Illumination	1 lux (0.1 fc) Color imaging at SENS UP OFF (AGC HIGH)		
	0.06 lux (0.006 fc) with Pix SENS UP OFF, B/W imaging, SENS UP OFF (AGC HIGH)		
	0.03 lux (0.003 fc) with Pix SENS UP, B/W imaging at SENS UP OFF (AGC HIGH)		
Zoom Speed	approx. 4.5 s (Tele/Wide) in manual mode		
Focus Speed	approx. 5.0 s (Far/Near) in manual mode		
Iris	automatic (open/close is possible)/manual		
Maximum Aperture Ratio	1 : 1.6 (Wide) - 3.0 (Tele)		
Focal Length	3.79 - 83.4 mm		
Angular Field of View H	2.6° - 52.3°		
V	2.0° - 39.9°		
Electronic Shutter	1/60 (Off), 1/100, 1/250, 1/500, 1/1,000, 1/2,000, 1/4,000, 1/10,000 s		
AGC Control	On (Low)/On (Mid)/On (High)/Off		
Sensitivity	max. 32 times, Auto/Fix		
Super Dynamic II	selectable (On/Off)		
Zoom Ratio	x22 plus digital zoom x10		
Iris Range	F1.6 - 22, close		
Auto Focus	Manual/Auto		
Auto Mode	Off/Seq/Sort/Auto Pan/Patrol		
Auto Pan Key	Seq/Sort/Auto Pan/Patrol Play		
Digital Flip	On/Off		
Camera ID	preset ID, camera ID, area title : up to 16 characters		
Motion Detector	On/Off		
Alarm In	4 inputs (Alarm IN 1-4)		
Alarm Out	2 outputs (Alarm/Aux1, B/W/Aux2)		
B/W Mode	Auto/On/Off		
Privacy Zone	On/Off, up to 8 zones		
Proportional Pan/Tilt	On/Off		
Patrol Learn	Learn/Play/Stop, up to 30 seconds		
Cleaning	On/Off		
Imaging Hold	On/Off		
Panning Range	360° endless		
Panning Angle Setting Panning Mode	possible (in auto-pan mode)		
	manual/sequential position/sort position/auto pan manual : approx. 0.1°/s - 120°/s 8-steps/64-steps		
Panning Speed	manual : approx. 0.1 '/s - 120'/s 8-steps/64-steps sequence position : maximum approx. 300°/s		
Tilting Range	-5° to 185°		
Tilting Mode	manual/sequential position/sort position		
Tilting Speed	manual/sequential position/sort position manual : approx. 0.1°/s - 120°/s 8-steps/64-steps		
Thung Speed	sequential position : maximum approx. 300°/s		
Power Source			
Power Source Power Consumption	24 V AC, 60 Hz		
Ambient Operating Temperature	Camera 18 W Heater 41 W		
Ambient Operating Temperature			
	ø200 (D) x 360 (H) mm [ø7-7/8" (D) x 14-3/16" (H)]		
Weight	approx. 5 kg (11 lbs.)		

MAJOR OPERATING CONTROLS



APPEARANCE



OPTIONAL ACCESSORY

DISTRIBUTED BY:

Sun shield WV-7176		
The sun shield; WV-7176 screens the outdoor type color camera WV-CW864A, from the direct sunlight.	 SPECIFICATION Dimensions Weight(approx.)	Ø230(W) x 194(H) mm [ø9-1/16"(W) x 7-5/8"(H)] 450 g (0.99 lbs.)

• All TV pictures are simulated. • Weights and dimensions are approximate. • Specifications are subject to change without notice. • These products may be subject to export control regulations.



Panasonic Digital Communications & Security Company

Unit of Matsushita Electric Corporation of America

Security Systems Group

http://www.panasonic.com/cctv

Executive Office : Three Panasonic Way 2H-2, Secaucus, New Jersey 07094 Zone Office

Eastern : Three Panasonic Way, Secaucus, New Jersey 07094 (201) 348-7303 Central : 1707 N.Randal Road, Elgin, IL 60123 (847) 468-5205 Western : 6550 Katella Ave., Cypress, CA 90630 (714) 373-7840

PANASONIC CANADA INC. 5770 Ambler Drive, Mississauga, Ontario, L4W 2T3 Canada (905) 624-5010 PANASONIC SALES COMPANY DIVISION OF MATSUSHITA ELECTRIC OF PUERTO RICO. INC.

San Gabriel Industrial Park 65th Infantry Ave. KM. 9.5 Carolina, P.R. 00985 (809) 750-4300 Printed in Japan