





Small Powerful Agile Intuitive **Simply Incredible** 





# MICRO HAWK Barcode Readers







### 1982 Company Founded



**100+** Technology Patents

Worldwide Offices

**300+** Partners Worldwide

# Microscan: Barcode Reading At Its Best

Microscan provides today's industrial professionals with the most user-friendly barcode reading platforms, thoughtfully engineered to meet tomorrow's challenges. Our barcode readers enable faster, more accessible, and broader data communication in a wide range of applications.

As the inventor of the first laser diode barcode scanner, our company was founded on technology innovation and continues to be a technology leader today. Microscan holds one of the world's most extensive patent portfolios for barcode reading technology, including laser scanning, imaging technologies, hardware, and software.

Microscan is in a continuous process of research and development to provide cutting-edge technology and complete solutions for auto ID barcode applications. Today, we provide fast, reliable reading solutions for all symbologies. Our products read any linear barcode or 2D symbol printed or marked by any means, with a versatility and ease-of-use unprecedented in the industry.

Microscan products are sold and supported through a global network of partners and systems integrators who specialize in automation solutions. The network includes more than 300 experienced automation integrators and value-added resellers in over 30 countries who provide highly-specialized local support.





### MicroHAWK: Simply Incredible

Mini is now micro. Ease of use is now intuitive. Performance is now available in any configuration. Barcode reading is now simply incredible. Meet MicroHAWK, the next generation of industrial barcode readers. Built on the highest-performance imaging engine in its class, MicroHAWK barcode readers offer an array of modular hardware options to take on any decoding task in three micro-form-factors. No software to install, no compatibility obstacles, no experience needed. Just plug in and open a browser.



**ID-20** 



- World's smallest industrial barcode readers
- Read any code on any surface
- User-friendly barcode reading platform
- Customizable hardware options

Features	ID-20	ID-30	ID-40
1D Omnidirectional Barcodes	٠	•	٠
1D/2D Barcodes	٠	•	٠
Damaged Barcodes	• •		٠
Direct Part Mark (DPM)		•	٠
Enclosure	IP40	IP54	IP65/67
Ethernet TCP/IP, EtherNet/IP™			•
Ethernet over USB	٠	•	
Serial (RS-232)		•	٠
USB 2.0 High Speed	٠	•	
Outer Illumination		•	•
Standard or High-Density	٠	•	•
Color Sensor	•	•	٠
High-Speed		•	٠
WebLink User Interface	•	•	٠

#### **MicroHAWK Engine**



- Provides the full range of capabilities for all readers in the **MicroHAWK** family
- Smallest fully-integrated imaging engine available
- Lightweight, featurerich, and ready for easy integration into a wide range of instruments and machines

#### Microscan's WebLink **User Interface**




- Compatible with any USB or Ethernet MicroHAWK reader
- Set up, test, and control your reader from the browser of your choice
- World's first web-based barcode reader interface
- No software to download or install





38.1 mm

44.5 mm



#### **MicroHAWK Readers** Can Decode:

- Directly-printed barcodes on labels
- Directly-marked Data Matrix including dot peen, laser etch, and ink jet
- Low contrast. scratched, or poorlyprinted barcodes
- . Mix of 1D and 2D barcodes on a single part or package

### Incredibly Small

Designed specifically for integration into the tightest spaces, MicroHAWK barcode readers are the most compact, lightweight, and durable devices for tough industrial environments. The ID-40 is the world's smallest industrial IP65/67-rated barcode reader available. MicroHAWK readers include features such as integrated lighting and targeting LEDs, flexible cabling, omnidirectional reading, and variable read ranges from 50 to 300 mm (2 to 12 in.) to read codes in any orientation at close range.



## Incredibly Powerful

When the ability to read challenging barcodes and marks is critical to success, count on MicroHAWK. Damaged and incomplete symbols are processed by X-Mode algorithms to render damaged symbols readable despite unpredictable print issues, scratches, or obstructions. For reliable decoding at the speed you need, MicroHAWK readers come standard with speeds up to 10 frames per second (FPS). High-Speed options are also available with speeds up to 60 FPS.











### Incredibly Agile

MicroHAWK offers nearly endless configurations in three micro-form-factor barcode readers. Sensor, speed, lighting, and decoding power can be selected in any combination and packaged into the MicroHAWK reader of your choice with the ideal dimensions, connectivity, and industrial rating to meet your requirements. Tailor the performance of these readers to meet the exact requirements of your barcode reading application for optimal size, connectivity, and cost-efficiency. From omnidirectional decoding of 1D barcodes to tough, low-contrast 2D symbols, any MicroHAWK reader can be engineered with the exact features you need.





SENSOR-WVGA, SXGA or OSXGA

DECODER: Standard, Plus, or X-Mode





SPEED: Standard or High-Speed



Standard or High-Density



Red or White LEDs

### Incredibly Intuitive

Experience is optional. MicroHAWK barcode readers are the easiest industrial devices to set up and install. Begin reading right out of the box within seconds. Just connect power, open a web browser, and start decoding. Use a PC, laptop, tablet, or any device with a web browser to set up a reader and view decoded data and barcode images in real time using WebLink, Microscan's intuitive barcode reader interface. Make adjustments to reader settings without physical access to the reader itself. With the most intuitive controls of any barcode setup tool, WebLink finally brings the age of usability to industrial barcode reading.



# 1764

Possible hardware/software combinations to solve ANY barcode application









- Ultra-compact (19.5 mm x 28.7 mm x 33.9 mm)
- USB 2.0 High Speed, Ethernet over USB
- X-Mode 4.0 advanced decoding algorithms
- Integrated targeting and read/pass indicators
- Programmable red or white LED illumination
- WebLink browser-based setup interface

#### AVAILABLE DECODERS

- Standard: High-contrast 1D barcodes
- Plus: High-contrast 1D/2D barcodes
- X-Mode: All 1D/2D, including damaged or poorly-printed barcodes

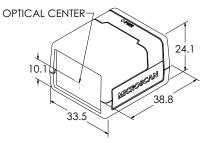
#### AVAILABLE ILLUMINATION

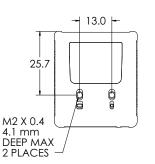
 Inner: 8 LEDs come standard; programmable red or white

# ID-20 OEM Barcode Reader

The world's smallest full-featured and fully-integrated barcode imager, ID-20 offers OEMs and engineers a perfect set of value and performance options in a tiny, simple, and streamlined solution for embedded designs or WIP traceability.

ID-20, the only reader of its kind, offers a single-cable solution that uses USB for both communication (USB 2.0 High Speed and Ethernet over USB) and power to enable plug-and-play integration. Mini is now micro and incredibly easy to use.





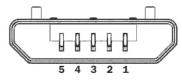
#### **APPLICATION EXAMPLES**

- Life sciences and clinical instrumentation
- Laboratory automation and dispensing
- Electronics assembly and test
- Kiosk and ticketing



Note: Specifications are subject to change. For complete technical information, please see the User Manual available at www.microscan.com.



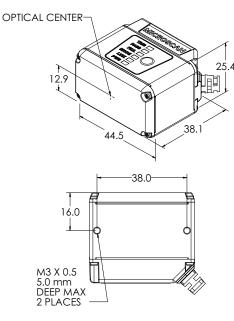


Pin	Function			
1	Vbus (5V)			
2	D-			
3	D+			
4	NC			
5	Ground			

### ID-30 Miniature Barcode Reader

A micro-sized barcode imager with huge potential, the ID-30 furthers Microscan's 30+ year legacy of innovative, space-efficient, miniature design with a corner-exit cable and high-density 15-pin connector (offering serial, USB 2.0 High Speed, and Ethernet over USB capabilities).

Perfect for OEMs and machine builders, the ID-30 offers the perfect combination of size, performance, and flexible integration. The ID-30 outperforms any reader in its class and is the ideal solution for automation engineers looking for incredible performance in a micro-sized product.



#### **APPLICATION EXAMPLES**

- Clinical instruments:
  - Embedded barcode reading
  - Sample tracking and vial reading
- Medical devices:
  Dot peen or laser marks on products
- Electronics:
- Laser markings on PCBs
- Sub-assembly tracking
- Semiconductors:
  Laser marks on packages and components

PIN ASSIGNMENTS High-Density 15-Pin Dsub Socket

Pin	Function			
1	+5VDC			
2	TX232			
3	RX232			
4	GND			
5	D+			
6	N/C			
7	Output 1+			
8	Default+			
9	Trigger+			
10	D-			
11	Output 3+			
12	New Master+			
13	Chassis			
14	Output 2+			
15	Vbus			

Note: Accessory cable required between 15-pin socket and host USB port.





- Ultra-compact (44.5 mm x 38.1 mm x 25.4 mm)
- Serial, USB 2.0 High Speed, Ethernet over USB
- X-Mode 4.0 advanced decoding algorithms
- Integrated targeting and read/pass indicators
- Programmable red or white LED illumination
- WebLink browser-based setup interface

#### AVAILABLE DECODERS

- Standard: High-contrast
  1D barcodes
- Plus: High-contrast 1D/2D barcodes
- X-Mode: All 1D/2D, including low-contrast, damaged, or poorlyprinted barcodes; Direct Part Marks (DPM)

#### AVAILABLE ILLUMINATION

- Inner: 8 LEDs come standard; programmable red or white
- Outer: 8 additional high-output LEDs are optional; available in red or white



- Ultra-compact (44.5 mm) x 44.5 mm x 25.4 mm)
- High-speed Ethernet, serial (RS-232)
- X-Mode 4.0 advanced decoding algorithms
- Integrated targeting and read/pass indicators
- Programmable red or white LED illumination
- WebLink browser-based setup interface

#### AVAILABLE DECODERS

- Standard: High-contrast 1D barcodes
- Plus: High-contrast 1D/2D barcodes
- X-Mode: All 1D/2D, including low-contrast, damaged or poorlyprinted barcodes; Direct Part Marks (DPM)

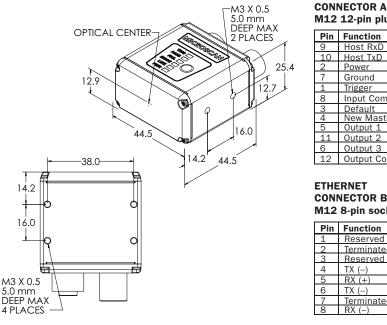
#### **AVAILABLE ILLUMINATION**


- Inner: 8 LEDs come standard; programmable red or white
- Outer: 8 additional high-output LEDs are optional; available in red or white

### ID-40 Industrial Ethernet Barcode Reader

A revolutionary new product, the ID-40 redefines the imager market as the smallest IP65/67-rated, true-industrial Ethernet barcode reader. With best-in-class decoding technology for 1D/2D or DPM codes in a rugged, ultra-compact case, the ID-40 is the complete package for solving any barcode reading challenge under any conditions.

Combining unprecedented ease-of-use, exceptional decode performance, and ultra-small form factor, the ID-40 sets the benchmark as the ultimate compact imager in the industry.





New Master

Output Common

Output 1

Output 2 Output 3



#### **ETHERNET CONNECTOR B** M12 8-nin socket



Pin	Function				
1	Reserved				
2	Terminated				
3	Reserved				
4	TX ()				
5	RX (+)				
6	TX ()				
7	Terminated				
8	RX ()				

#### **APPLICATION EXAMPLES**

- Assembly line manufacturing
- Component tracking
- Automotive: - Dot peen on powertrain components - Laser marks on automotive electronics
- Medical devices: - Laser marks on components
- Electronics: - Laser markings on PCBs
- Semiconductors: - Laser marks on packages and components

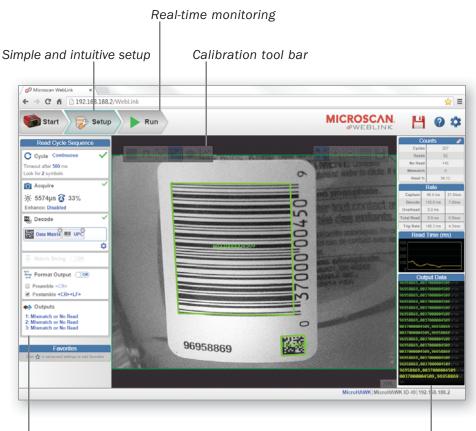


Note: Specifications are subject to change. For complete technical information, please see the User Manual available at www.microscan.com.

### WebLink User Interface

Set up, test, control, and monitor your MicroHAWK reader from the web browser of your choice using Microscan's WebLink user interface. Simply enter your reader's IP address on any web-enabled device and follow an intuitive setup process to gain access to reader controls.

Decode single, multiple, static, moving, printed, or directly marked codes and even train the interface to adjust for challenging lighting conditions and damage. With WebLink, you can access any MicroHAWK reader's settings in real-time without software or physical adjustment of the camera.



Adjust and optimize the reader

Reader performance data

- World's first browserbased setup interface for industrial barcode reading
- No software to download or install
- One-click symbol training and optimization tools
- Best-in-class useability
- Real-time remote access to reader settings and results
- Common setup interface across all MicroHAWK readers



Superior Barcode Reading for Any Industry

Data accuracy and reliability are critical for modern manufacturers. MicroHAWK barcode readers offer the widest range of hardware options available to meet any industrial need, all within a miniature form factor that has virtually unlimited integration potential.

With no software to install, and no compatibility obstacles, MicroHAWK solves the toughest barcoding challenges for manufacturers in a diverse range of applications and industries around the world.



#### **ELECTRONICS**

- Component and PCB traceability
- Sub-assembly tracking
- Automated line changeover
- Quality assurance
- WIP tracking



#### PACKAGING:

- Match inserts to packaging
- Item traceability
- Quality assurance
- Anti-counterfeiting measures
- Package sortation
- Carton coding
- Print and apply



#### **LIFE SCIENCES**

- Sample tracking
- Medical device tracking
- Test level traceability
- Vial reading and verification



#### **OTHER INDUSTRIES:**

- Automotive
- Aerospace
- DoD and IUID
- Contract manufacturing
- Document handling
- Kiosks and self-service terminals

### **MicroHAWK Product Specifications**

	ID-20		ID-30			ID-40				
DECODER	Standard (High-Contrast 1D)			Standard (High-Contrast 1D)			Standard (High-Contrast 1D)			
	Plus (High-Contrast 1D/2D)			Plus	Plus (High-Contrast 1D/2D)			Plus (High-Contrast 1D/2D)		
	X-Mode (Poor or Damaged 1D/2D)			(Poor or	X-Mode (Poor or Damaged 1D/2D + DPM)			X-Mode Damaged 1D	/2D + DPM)	
SPEED	Sta	ndard (up to 1	0 FPS)	Standard (up to 10 FPS) or High-Speed (max. sensor FPS)			Standard (up to 10 FPS) or High-Speed (max. sensor FPS)			
DENSITY	Standard or High-Density			Standard or High-Density			Standard or High-Density			
SENSOR (CMOS)	WVGA 0.34MP (752x480)	SXGA 1.2MP (1280x960)	QSXGA 5MP (2592x1944)	WVGA 0.34MP (752x480)	SXGA 1.2MP (1280x960)	QSXGA 5MP (2592x1944)	WVGA 0.34MP (752x480)	SXGA 1.2MP (1280x960)	QSXGA 5MP (2592x1944)	
SHUTTER	GI	obal	Rolling	GI	obal	Rolling	Gl	obal	Rolling	
FPS	60	42	5	60	42	5	60	42	5	
EXPOSURE	1	50 - 100,00 Default: 2,500		I	50 - 100,00 Default: 2,500		50 - 100,000 Default: 2,500 μs			
COLOR	QSXGA only			QSXGA only			QSXGA only			
FOCUS	Fixed Focus (Factory Adjustable 50-300 mm)			Fixed Focus (Factory Adjustable 50-300 mm)			Fixed Focus (Factory Adjustable 50-300 mm)			
CONNECTIVITY	USB 2.0 High Speed, Ethernet over USB			RS-232, L	RS-232, USB 2.0 High Speed, Ether- net over USB			RS-232, Ethernet TCP/IP, EtherNet/IP		
CONNECTOR	Micro-B USB			High	-Density 15-Pi	n D-Sub		M12 12-Pin Power, M12 8-Pin Ethernet		
CABLE	N/A				0.91 m			N/A		
ILLUMINATION	Inner LEDs: 4 White and 4 Red			Inner LEDs: 4 White and 4 Red		Inner LEDs: 4 White and 4 Red				
	Outer LEDs: N/A				Outer LEDs: 8 High-Output White or Red (Optional)		Outer LEDs: 8 High-Output White or Red (Optional)			
DISCRETE I/O	N/A			5VDC); N (0.16mA @ Outputs (1	3 in/3 out but: 5-28V rate ew Master: 5 f 9 5VDC); Defau (0mA @ 3.3V c, 2, 3): 5V TTL 5 10mA and so	d (0.16mA @ to 28V rated Ilt: 3.3V rated /) -compa tible,	3 in/3 out, Optoisolated Trigger Input; New Master: Bi-directional, opto-isolated, 4.5-28V rated (10mA @ 28VDC) Outputs (1, 2, 3): Bi-directional, opto- isolated, 1-28V rated (ICE < 100mA at 24VDC, current limited by user)			
ELECTRICAL	5 VDC ± 5 %, 350 mA at 5 VDC (typ.)			5 VDC ± 5 %, 600 mA at 5 VDC (typ.)		4.75-30 VDC, 200 mV p-p max ripple, 150 mA at 24 VDC (typ.)				
DIMENSIONS	24 mm x 34 mm x 39 mm			25 mm x 45 mm x 38 mm		25 mm x 45 mm x 45 mm				
WEIGHT	26 g			46 g (Excluding Cable)		68 g				
ENCLOSURE	IP40, Plastic			IP54, Aluminum		IP65/67, Aluminum				
INDICATORS	Target Pattern, Good Read Green Flash				Target Patter d Read Green Performance L	Flash,	Target Pattern, Good Read Green Flash, Performance LEDs			

#### SYMBOLOGIES

2D Symbologies: Data Matrix (ECC 0-200), QR Code, Micro QR Code, Aztec Code Stacked Symbologies: PDF417, Micro PDF417, GS1 Databar (Composite & Stacked) Linear Barcodes: Code 39, Code 128, BC 412, I2 of 5, UPC/EAN, Codabar, Code 93, Pharmacode, PLANET, PostNet, Japanese Post, Australian Post, Royal Mail, Intelligent Mail, KIX

LIGHT SOURCE Type: High-output LEDs Output Wavelength: Inner Red: 625 nm nominal; Outer Red: 617 nm nominal Operating Life: 50,000 hours @ 25° C ENVIRONMENTAL Operating Temp.: 0° to 40° C (32° to 104° F) Storage Temp.: -50° to 75° C (-58° to 167° F) Humidity: 5% to 95% (non-condensing) EMISSIONS: EN 55022:2010 Class A Limits SAFETY & QUALITY: FCC, CE, RoHS Compliant QMS Certification: www.microscan.com/quality

Note: Specifications are subject to change. For complete technical information, please see the User Manual available at www.microscan.com.

### **MicroHAWK Product Specifications**

#### WVGA Sensor: Field of View

		WVG	A HD		WVGA SD			
Fo Dista		Min. 2D* Element		eld /iew	Min. 2D* Element	Fie of V		
in.	mm	mil size	in.	in. mm mil size		in.	mm	
2.0	51	5	1.4	35	7.5	2.0	50	
2.5	64	5	1.5	38	7.5	2.2	55	
3.2	81	7.5	1.9	49	10	2.8	70	
4.0	102	10	2.6	65	15	3.7	94	
5.2	133	10	3.1	80	15	4.5	115	
7.5	190	15	4.5	114	20	6.5	165	
11.8	300	30	7.1	180	30	10.2	260	

**SXGA Sensor: Field of View** 

Field

of View

mm

37

41

52

69

85

122

192

**QSXGA Sensor: Field of View** 

Field

of View

mm

35

39

50

66

81

116

184

in.

1.5

2.0

2.6

3.2

in

1.5

1.6

2.7

3.4

SXGA SD

Field

of View

mm

53

59

75

100

123

175

277

in.

2.1

2.3

2.9

3.9

48

6.9

10.9

**QSXGA 5MP SD** 

Field

of View

mm

51

57

72

96

117

168

265

in.

2.0

2.2

2.8

3.8

4.6

6.6

10.4

Min. 2D\*

Flement

mil size

5

5

7.5

7.5

10

15

20

Min. 2D\*

Element

mil size

3.3

3.3

5

5

7.5

10

15

SXGA HD

Min. 2D\*

Flement

mil size

3.3

3.3

5 2.0

5

7.5

10 4.8

15 7.6

Min. 2D\*

Element

mil size

3.3 1.4

3.3

3.3

3.3

7.5 4.6

10 7.2

5

**QSXGA 5MP HD** 

Focal

Distance

mm

51

64

81

102

133

190

300

in.

2.0

2.5

3.2

4.0

52

7.5

Focal Distance

mm

51

64

81

102

133

190

300

in.

2.0

2.5

3.2

4.0

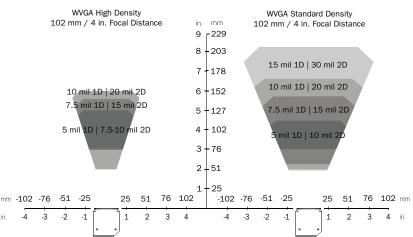
5.2

7.5

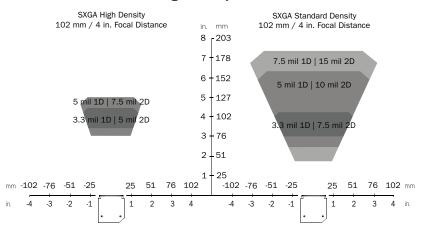
11.8

11.8

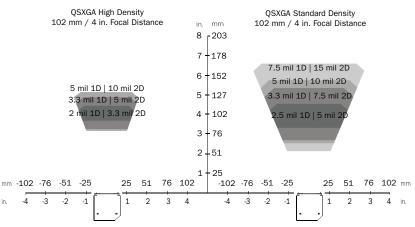
#### WVGA Sensor: Read Range Example



#### SXGA Sensor: Read Range Example



#### **QSXGA Sensor: Read Range Example**



\*Notes: Minimum 1D element is typically 1/2 size of minimum 2D element, (example: 10 mil 2D = 5 mil 1D). Specifications are subject to change. For complete technical information, please see the User Manual available at www.microscan.com.



www.microscan.com | info@microscan.com

EtherNet/IP is a trademark of ODVA, Inc. All other trademarks used herein belong to Microscan Systems, Inc.

United States
 Corporate Headquarters
 700 SW 39th St.
 Renton, WA 98057
 (T) 425-226-5700/800-251-7711
 (F) 425-226-8250

Europe European Headquarters Lemelerberg 17 NL-2402 ZN Alphen aan den Rijn The Netherlands (T) 31-172-4233-60 (F) 31-172-4233-66 Singapore Asia Pacific Headquarters 31 Kaki Bukit Road 3 #05-08 TechLink, Singapore 417818 (T) 65-6846-1214 (F) 65-6496-0354