

# EX3300 Ethernet Switch

Entry-Level Access Switch with Virtual Chassis Technology



#### Product Overview

Juniper Networks EX3300 switch delivers a high-performance, flexible and cost-effective solution for today's most demanding converged data, voice, and video enterprise access environments. It supports Juniper Networks Virtual Chassis technology, allowing up to 10 switches to be interconnected over uplink ports and managed as a single logical device to deliver a scalable, pay-as-you-grow solution for expanding network environments.

### **Product Description**

The Juniper Networks® EX3300 Ethernet Switch with Virtual Chassis technology provides enterprises with the flexibility and ease of management that previously was only available with higher end access switches. The fixed configuration EX3300 supports a number of key features:

- 24-port and 48-port models with and without Power over Ethernet (PoE) for campus wiring closet deployments
- Data center-optimized cooling options, which offer both front-to-back and back-tofront airflows, and make the EX3300 suitable for GbE data center access deployments
- · 24-port data center models for metro deployments
- Four dual-mode (GbE/10GbE) small form-factor pluggable transceiver (SFP/SFP+)
  uplink ports
- Uplink ports that can be configured as Virtual Chassis interfaces and connected via standard GbE/10GbE optics interfaces (the last two uplink ports are preconfigured by default as Virtual Chassis ports)
- · Comprehensive Layer 2 functionality with RIP and static routing
- · Compact, 12-inch deep 1 U form factor to enable flexible deployment options
- Easy-to-manage solution with centralized software upgrades and a single management interface, along with an LCD for managing Virtual Chassis configurations
- Same consistent modular Juniper Networks Junos<sup>®</sup> operating system control plane feature implementation as other fixed configuration switches in the Juniper Networks EX Series Ethernet Switch product family
- Layer 3 (OSPF v2, IGMP v1/v2/v3, PIM, VRRP, Q-in-Q, BFD, Virtual Router) supported via enhanced feature license
- BGP and MBGP supported via advanced feature license
- IPv6 management support, including neighbor discovery, stateless auto configuration, telnet, SSH, DNS, syslog, NTP, ping, traceroute, ACL, CoS static routing and RIPng
- IPv6 routing features (OSPFv3, virtual router support for unicast, VRRPv6, PIM, MLDv1/ v2) supported via enhanced feature license
- Additional IPv6 routing features (BGP and MBGP) supported via advanced feature license

#### \* Input power without PoE

Table 1: EX3300 Models

| SKU           | Total 10/100/<br>1000 Ports | Uplinks                                       | Airflow       | Power Supply<br>Type | PoE+ Power<br>Budget (W) | Max. System Power<br>Consumption (W)* |
|---------------|-----------------------------|---|---------------|----------------------|--------------------------|---------------------------------------|
| EX3300-24T    | 24                          |   | Front-to-back | AC                   | 0                        | 51                                    |
| EX3300-48T    | 48                          | 4 dual-mode<br>10GbE/GbE<br>SFP+/SFP<br>ports | Front-to-back | AC                   | 0                        | 73                                    |
| EX3300-48T-BF | 48                          |   | Back-to-front | AC                   | 0                        | 73                                    |
| EX3300-24P    | 24 PoE+                     |   | Front-to-back | AC                   | 405                      | 65                                    |
| EX3300-48P    | 48 PoE+                     |   | Front-to-back | AC                   | 740                      | 81                                    |
| EX3300-24T-DC | 24                          |   | Front-to-back | DC                   | 0                        | 49                                    |

## Virtual Chassis Technology

The EX3300 supports Juniper Networks Virtual Chassis technology, allowing up to 10 switches to be interconnected over uplink ports and be managed as a single logical device, delivering a scalable, pay-as-you-grow solution for expanding network environments.

When deployed in a Virtual Chassis configuration, the EX3300 switches elect a master and backup switch based on a set of criteria or preconfigured policies. The master switch automatically creates and updates the switching and optional routing tables on all switches in the Virtual Chassis configuration. Virtual Chassis technology allows switches to be added or removed without service disruption. An EX3300 Virtual Chassis configuration operates as a highly resilient unified system, providing simplified management using a single IP address, single telnet session, single command-line interface (CLI), automatic version checking, and automatic configuration. The EX3300 switches are also capable of local switching, so that packets coming into a port destined for another port on the same switch do not have to traverse the Virtual Chassis, increasing the forwarding capacity of the switch.

The EX3300 implements the same slot/module/port numbering schema as other Juniper Networks chassis-based products when numbering Virtual Chassis ports, providing true chassis-like operations. By using a consistent operating system and a single configuration file, all switches in a Virtual Chassis configuration are treated as a single device, simplifying overall system maintenance and management.

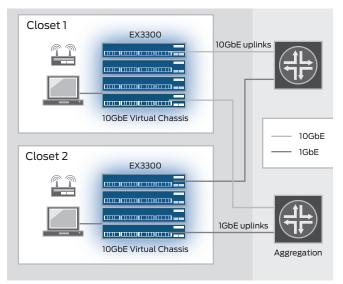


## Figure 1: EX3300 Virtual Chassis connections

The last two uplink ports on the EX3300 front panel are configured by default as Virtual Chassis ports, automating Virtual Chassis deployments when these ports are connected using standard 10GbE SFP+ or GbE SFP transceivers (sold separately). These two ports can also be configured as GbE or 10GbE uplinks to aggregation devices by disabling Virtual Chassis technology.

## Converged LAN Environments

The EX3300 switches provide a flexible solution for demanding converged data, voice, and video environments. The EX3300-24P and EX3300-48P support the IEEE 802.3at Power over Ethernet (PoE) standard, also known as PoE+, delivering up to 30 watts of power per port to support networked devices such as telephones, video cameras, IEEE 802.11n wireless LAN (WLAN) access points, and video phones. The PoE+ standard provides nearly double the 15.4 watts per port available with the IEEE 802.3af PoE standard.



#### Figure 2: EX3300 campus wiring closet deployments

The EX3300-48P includes a total PoE power budget of 740 watts, enabling the switch to provide the full 15.4 watts of 802.3af Class 3 PoE to all 48 ports, or the full 30 watts of PoE+ to 24 ports. The switch can support any combination of PoE and PoE+ ports until the maximum PoE power budget of 740 watts is exhausted.

The EX3300-24P includes a total power budget of 405 watts, enabling the switch to provide the full 15.4 watts of PoE power to all 24 ports, or the full 30 watts of PoE+ to 13 attached devices. The switch can support any combination of PoE and PoE+ ports until the maximum PoE power budget of 405 watts is exhausted.

#### Table 2: EX3300 PoE Power Budgets

| SKU           | Total<br>10/100/1000<br>Ports | Total 30 W PoE+ Ports<br>That Can Be Enabled | Total 15.4 W PoE Ports<br>That Can Be Enabled | Power Supply<br>Type | PoE+ Power<br>Budget (W) |
|---------------|-------------------------------|--|---|----------------------|--------------------------|
| EX3300-24T    | None                          | 0  | 0   | AC                   | 0                        |
| EX3300-48T    | None                          | 0  | 0   | AC                   | 0                        |
| EX3300-48T-BF | None                          | 0  | 0   | AC                   | 0                        |
| EX3300-24P    | 24                            | 13 ports up to 30 W                          | 24 ports up to 15.4 W                         | AC                   | 405                      |
| EX3300-48P    | 48                            | 24 ports up to 30 W                          | 48 ports up to 15.4 W                         | AC                   | 740                      |
| EX3300-24T-DC | None                          | 0  | 0   | DC                   | 0                        |

There are two PoE power mode settings on the EX3300 switches:

- **Static mode**, which allows customers to specify the maximum PoE power setting on an individual port
- Class mode, which allows end devices to specify PoE class
  and negotiate whether the switch can provide PoE power to
  the device

The EX3300 also supports the industry-standard Link Layer Discovery Protocol (LLDP) and LLDP-Media Endpoint Discovery (LLDP-MED), which enable the switches to automatically discover Ethernet-enabled devices, determine their power requirements, and assign virtual LAN (VLAN) parameters. LLDP-MED-based granular PoE management allows the EX3300 to negotiate PoE usage down to a fraction of a watt on powered devices, enabling more efficient PoE utilization across the switch.

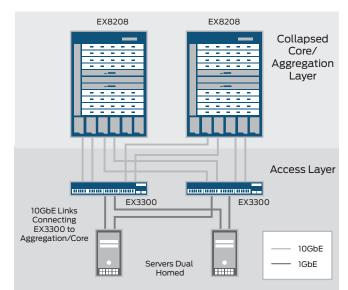
The EX3300 supports the Institute of Electrical and Electronics Engineers (IEEE) 802.3az standard for Energy Efficient Ethernet (EEE) functionality, reducing power consumption of copper physical layers (PHY) during periods of low link utilization.

In addition, the EX3300 supports rich quality-of-service (QoS) functionality for prioritizing data, voice, and video traffic. The switches support eight QoS queues on every port, enabling them to maintain multilevel, end-to-end traffic prioritization. The EX3300 also supports a wide range of scheduling options, such as priority and shaped deficit weighted round-robin (SDWRR) scheduling.

An external redundant power system (RPS) delivering additional power resiliency is also available.

## Data Center Gigabit Ethernet Server Access

The EX3300 switches are optimized for GbE server access deployments in the data center, with front-to-back and backto-front cooling. The four SFP+ uplink ports on the EX3300 can operate at 10 Gbps simultaneously, offering up to 20GbE of uplink connectivity to each of the dual aggregation switches.





#### Security

The EX3300 switches fully interoperate with Juniper Networks Unified Access Control, which consolidates all aspects of a user's identity, device, and location, enabling administrators to enforce access control and security down to the individual port or user levels. Working as an enforcement point within the UAC, the EX3300 provides both standards-based 802.1X port-level access control and Layer 2-4 policy enforcement based on user identity, location, and/or device. A user's identity, device type, machine posture check, and location can be used to not only grant or deny access but also to determine the duration of access. If access is granted, the switch assigns the user to a specific VLAN based on authorization levels. The switch can also apply QoS policies or mirror user traffic to a central location for logging, monitoring, or threat detection by intrusion prevention systems (IPS).

The EX3300 also provides a full complement of port security features, including Dynamic Host Configuration Protocol (DHCP) snooping, dynamic ARP inspection (DAI), and media access control (MAC) limiting to defend against internal and external spoofing, man-in-the-middle, and denial-of-service (DoS) attacks.

## Junos Operating System

The EX3300 switches run the same Junos OS used by other EX Series Ethernet Switches, as well as Juniper routers and Juniper Networks SRX Series Services Gateways. By utilizing a common operating system, Juniper delivers a consistent implementation and operation of control plane features across all products. To maintain that consistency, Junos OS adheres to a highly disciplined development process that uses a single source code, follows a single quarterly release train, and employs a highly available modular architecture that prevents isolated failures from bringing an entire system down.

These attributes are fundamental to the core value of the software, enabling all Junos OS-powered products to be updated simultaneously with the same software release. All features are fully regression tested, making each new release a true superset of the previous version; customers can deploy the software with complete confidence that all existing capabilities will be maintained and operate in the same way.

## High Availability

The EX3300 line of Ethernet switches is designed to support many of the same failover capabilities and high availability (HA) functionality as the Juniper Networks EX4200 line of Ethernet switches with Virtual Chassis technology.

Each EX3300 switch is capable of functioning as a Routing Engine when deployed in a Virtual Chassis configuration. When two or more EX3300 switches are interconnected in a Virtual Chassis configuration, all member switches share a single control plane. Junos OS automatically initiates an election process to assign a master (active) and backup (hot-standby) Routing Engine. An integrated Layer 2 and Layer 3 graceful Routing Engine switchover (GRES) feature maintains uninterrupted access to applications, services, and IP communications in the unlikely event of a master Routing Engine failure.

When more than two switches are interconnected in a Virtual Chassis configuration, the remaining switch elements act as line cards and are available to assume the backup Routing Engine position should the designated master fail. Master, backup and line card priority status can be assigned by the network operations team to dictate the order of ascension. This N+1 Routing Engine redundancy, coupled with GRES, the nonstop routing (NSR) and, in the future, the nonstop bridging (NSB) capabilities of Junos OS, ensures a smooth transfer of control plane functions following unexpected failures.

The EX3300 also supports the following HA features:

- Redundant trunk group: To avoid the complexities of Spanning Tree Protocol (STP) without sacrificing network resiliency, the EX3300 employs redundant trunk groups to provide the necessary port redundancy and simplify switch configuration.
- Cross-member link aggregation: Cross-member link
  aggregation allows redundant link aggregation connections

between devices in a single Virtual Chassis configuration, providing an additional level of reliability and availability.

- Non-Stop Bridging (NSB) and Non-stop Routing (NSR): NSB and NSR on the EX3300 switch ensure control plane protocols, states and tables are synchronized between master and backup REs to prevent protocol flaps or convergence issues following a Routing Engine failover.
- Non-Stop Software Upgrade (NSSU): With NSSU, all members of an EX3300 Virtual Chassis configuration can be upgraded with a single command. Mission-critical traffic can be configured as a link aggregate across multiple Virtual Chassis switch members, ensuring minimal disruption during the upgrade process.

## Simplified Management and Operations

When deployed in a Virtual Chassis configuration, the EX3300 dramatically simplifies network management. Up to 10 interconnected EX3300 switches can be managed as a single device utilizing a single Junos OS image file and a single configuration file, reducing the overall number of units to monitor and manage. When the Junos OS is upgraded on the master switch in an EX3300 Virtual Chassis configuration, the software is automatically upgraded on all other member switches at the same time.

The EX3300 includes port profiles that allow network administrators to automatically configure ports with security, QoS, and other parameters based on the type of device connected to the port. Six preconfigured profiles are available, including default, desktop, desktop plus IP phone, WLAN access point, routed uplink, and Layer 2 uplink. Users can select from the existing profiles or create their own and apply them through the command-line interface (CLI), J-Web Software interface, or Junos Space network management system.

In addition, a feature called System Snapshot makes a copy of all software files used to run the switch, including the Junos operating system, the active configuration and the rescue configuration, that can be used to reboot the switch at the next power-up or as a backup boot option. The Junos OS software can also be preinstalled on a flash drive and used to boot the EX3300 at any time.

Another feature, called automatic software download, enables network administrators to easily upgrade the EX3300 using the DHCP message exchange process to download and install software packages. Users simply configure the automatic software download feature on EX3300 switches acting as DHCP clients and establish a path to the server where the software package file is installed. The server then communicates the path to the software package file through DHCP server messages.

An EZ touchless provisioning feature allows a DHCP server to push configuration details and software images to multiple switches at bootup. Three system management options are available for the EX3300 line. The standard Junos OS CLI management interface offers the same granular capabilities and scripting parameters found in any router powered by the Junos operating system. The EX3300 also includes the integrated J-Web interface, an embedded web-based device manager that allows users to configure, monitor, troubleshoot, and perform system maintenance on individual switches via a browser-based graphical interface.

Finally, EX3300 fault, configuration and performance data can be exported to leading third-party management systems such as HP OpenView, IBM Tivoli, and Computer Associates Unicenter software, providing a complete, consolidated view of network operations.


## Warranty

For warranty information, please visit <u>www.juniper.net/support/</u> warranty/.

## **Product Options**

Table 3: EX3300 Product Options

| SKU           | Access Ports              | PoE+ Ports | Airflow       | Power Supply<br>Type | PoE+ Power<br>Budget (W) | Power Supply<br>Rating (W) |
|---------------|---------------------------|------------|---------------|----------------------|--------------------------|----------------------------|
| EX3300-24T    | 24-port 10/100/1000BASE-T | None       | Front-to-back | AC                   | 0                        | 100                        |
| EX3300-48T    | 48-port 10/100/1000BASE-T | None       | Front-to-back | AC                   | 0                        | 100                        |
| EX3300-48T-BF | 48-port 10/100/1000BASE-T | None       | Back-to-front | AC                   | 0                        | 100                        |
| EX3300-24P    | 24-port 10/100/1000BASE-T | 24         | Front-to-back | AC                   | 405                      | 550                        |
| EX3300-48P    | 48-port 10/100/1000BASE-T | 48         | Front-to-back | AC                   | 740                      | 900                        |
|               | 24-port 10/100/1000BASE-T | None       | Front-to-back | DC                   | 0                        | 100                        |



## Specifications

#### Uplink

• Fixed 4-port uplinks which can be individually configured as GbE (SFP) or 10GbE (SFP+) ports.

#### Dimensions (W x H x D)

• 17.4 x 1.7 x 12 in (43.7 x 4.4 x 31 cm)

#### Weight Lbs (Kg)

- EX3300-48P: 12.8 lb (5.8 kg)
- EX3300-24P: 11.6 lb (5.3 kg)
- EX3300-48T: 10.8 lb (4.9 kg)
- EX3300-48T-BF: 10.8 lb (4.9 kg)
- EX3300-24T: 10.0 lb (4.6 kg)
- EX3300-24T-DC: 9.8 lb (4.5 kg)

#### Environmental Ranges

- Operating temperature: 32° to 113° F (0° to 45° C)
- Storage temperature: -40° to 158° F (-40° to 70° C)
- Operating altitude: Up to 10,000 ft (3,049 m)
- Non-operating altitude: Up to 16,000 ft (4,877 m)
- Relative humidity operating: 10% to 85% (noncondensing)
- Relative humidity non-operating: 0% to 95% (noncondensing)

#### Hardware Specifications

- $\cdot$  Switching Engine Model: Store and forward
- DRAM: 1 GB with ECC
- Flash: 1GB
- CPU: 1GHz

#### GbE Port Density per System

- EX3300-24T/EX3300-24P/EX3300-24T-DC: 28 (24 host ports + four 10 GbE/GbE uplink ports)
- EX3300-48T/EX3300-48T-BF/EX3300-48P: 52 (48 host ports + four 10 GbE/GbE uplink ports)

#### Virtual Chassis Capabilities

- Maximum number of members: 10
- Number of Virtual Chassis ports: 4
- Maximum Virtual Chassis interconnect capacity: 80 Gbps

#### Physical Layer

- Time Domain Reflectometry (TDR) for detecting cable breaks and shorts
- Auto medium-dependent interface/medium dependent interface crossover (MDI/MDIX) support
- Port speed downshift/setting maximum advertised speed on 10/100/1000BASE-T ports
- Digital optical monitoring for optical ports

## Packet Switching Capacities (Maximum with 64 Byte Packets)

- EX3300-24T, EX3300-24P, EX3300-24T-DC: 128 Gbps
- EX3300-48T, EX3300-48T-BF, EX3300-48P: 176 Gbps
- Layer 2/Layer 3 Throughput (Mpps):
- · 24P/24T/24T-DC: 95 Mpps
- · 48P/48T/48T-BF: 130 Mpps

#### Layer 2 Switching

- Maximum MAC addresses per system: 16,000
- Jumbo frames: 9,216 Bytes
- Number of VLANs: 4,096
- Range of possible VLAN IDs: 1-4,095
- Port-based VLAN
- MAC-based VLAN
- Voice VLAN
- Compatible with Per-VLAN Spanning Tree Plus (PVST+)
- RVI (Routed VLAN Interface)
- IEEE 802.1AB: Link Layer Discovery Protocol (LLDP)
- LLDP-MED with VoIP integration
- IEEE 802.1D: Spanning Tree Protocol
- IEEE 802.1p: CoS prioritization
- IEEE 802.1Q: VLAN tagging
- · IEEE 802.1Q-in-Q: VLAN stacking
- IEEE 802.1s: Multiple Spanning Tree Protocol (MSTP)
- IEEE 802.1ak Multiple VLAN Registration Protocol (MVRP)
- Persistent MAC (sticky MAC)
- Number of MST instances supported: 64
- Number of VSTP instances supported: 253
- IEEE 802.1w: Rapid Spanning Tree Protocol (RSTP)
- RSTP and VSTP running concurrently
- IEEE 802.1X: Port access control
- IEEE 802.3: 10BASE-T

- IEEE 802.3u: 100BASE-T
- IEEE 802.3ab: 1000BASE-T
- IEEE 802.3z: 1000BASE-X
- IEEE 802.3af: PoE
- IEEE 802.3at: PoE+
- IEEE 802.3x: Pause frames/flow control
- IEEE 802.3ad: Link Aggregation Control Protocol (LACP)
- Layer 3 VLAN-tagged sub-interface
- NetBios snooping
- Multicast VLAN Registration (MVR)
- Metro
  - PVLAN support
  - IEEE 802.1ag connectivity fault management
  - ITU-T G.8032 Ethernet Ring Protection Switching
  - IEEE 802.1ad Q-in-Q tunneling
  - Multicast VLAN routing
  - Layer 2 Tunneling Protocol (L2TP)
  - Adding/removing single tag
- Filter-based SVLAN tagging
- Flexible CoS (outer .1P marking)

#### Layer 3 Features: IPv4

- Maximum number of Address Resolution Protocol (ARP)
  entries: 4,000
- Maximum number of IPv4 unicast routes in hardware: 8,000
- · Layer 3 redundancy: VRRP
- Routing protocols:
  - RIP v1/v2
  - Static routing
  - OSPF v2
  - BGP v4
- IP directed broadcast traffic forwarding
- Virtual router (VRF-Lite) supporting RIP, OSPF, BGP
- Routing policy
- Filter-based Forwarding (FBF)
- Unicast Reverse Path Forwarding (uRPF)
- Multiprotocol BGP (MBGP)

#### Layer 3 Features: IPv6 Management Functionality

- Neighbor discovery, system logging, Telnet, SSH, Junos Web, SNMP, Network Time Protocol (NTP), Domain Name System (DNS)
- Static routing
- · IPv6 ACL (PACL, VACL, RACL)
- IPv6 CoS (BA, MF classification and rewrite, scheduling based on TC)
- MLDv1/v2 snooping
- IPv6 ping, traceroute
- IPv6 stateless auto-configuration
- IPv6 Layer 3 forwarding in hardware

### Layer 3 Features: IPv6 Routing

- RIPng
- OSPF v3
- BGP v6
- IPv6 Layer 3 redundancy: VRRP v6
- Virtual Router support for IPv6 unicast
- PIM for IPv6 multicast
- · MBGP

#### Supported RFCs

- RFC 2925 MIB for remote ping, trace
- RFC 1122 Host requirements
- · RFC 768 UDP
- RFC 791 IP
- RFC 783 Trivial File Transfer Protocol (TFTP)
- RFC 792 Internet Control Message Protocol (ICMP)
- · RFC 793 TCP
- RFC 826 Address Resolution Protocol (ARP)
- RFC 894 IP over Ethernet
- · RFC 903 Reverse ARP (RARP)
- RFC 906 TFTP bootstrap
- RFC 1027 Proxy ARP
- RFC 2068 HTTP server
- · RFC 1812 Requirements for IP Version 4 routers
- RFC 1519 Classless Interdomain Routing (CIDR)
- RFC 1256 IPv4 ICMP Router Discovery (IRDP)
- RFC 1058 RIP v1
- RFC 2453 RIP v2
- · RFC 1492 TACACS+
- RFC 2138 RADIUS authentication
- · RFC 2139 RADIUS accounting
- RFC 2710 Multicast Listener Discovery Version (MLD) for IPv6
- RFC 3579 RADIUS Extensible Authentication Protocol (EAP) support for 802.1X
- RFC 5176 Dynamic Authorization Extensions to RADIUS
- RFC 2267 Network ingress filtering
- · RFC 2030 SNTP
- RFC 854 Telnet client and server
- RFC 951, 1542 BootP
- RFC 2131 BootP/DHCP relay agent and DHCP server
- RFC 1591 Domain Name System (DNS)
- RFC 2474 DiffServ Precedence, including 8 queues/port
- RFC 2598 DiffServ Expedited Forwarding (EF)
- RFC 2597 DiffServ Assured Forwarding (AF)
- LLDP-MED, ANSI/TIA-1057, draft 08
- RFC 2328 OSPF v2
- RFC 3768 VRRP
- RFC 3810 Multicast Listener Discovery Version 2 (MLDv2) for IPv6
- RFC 4271 BGP4
- · RFC 4601 PIM-SM
- · RFC 3973 PIM-DM

- RFC 3569 PIM-SSM
- RFC 3618 Multicast Source Discovery Protocol (MSDP)

#### Security

- MAC limiting
- Allowed MAC addresses, configurable per port
- Dynamic ARP inspection (DAI)
- Proxy ARP
- Static ARP support
- DHCP snooping
- IP source guard
- 802.1X port-based
- 802.1X multiple supplicants
- 802.1X with VLAN assignment
- 802.1X with authentication bypass access (based on host MAC address)
- 802.1X with VoIP VLAN support
- 802.1X dynamic access control list (ACL) based on RADIUS attributes
- 802.1X supported EAP types: Message Digest 5 (MD5), Transport Layer Security (TLS), Tunneled Transport Layer Security (TTLS), Protected Extensible Authentication Protocol (PEAP)
- Access control lists, (Junos OS firewall filters)
- Port-based ACL (PACL)—ingress and egress
- $\cdot~$  VLAN-based ACL (VACL)—ingress and egress
- Router-based ACL (RACL)—ingress and egress
- · ACL entries (ACE) in hardware per system: 1,500
- · ACL counter for denied packets
- ACL counter for permitted packets
- Ability to add/remove/change ACL entries in middle of list (ACL editing)
- L2-L4 ACL
- Trusted Network Connect (TNC) certified
- Static MAC authentication
- · MAC-RADIUS
- Control plane denial-of-service (DoS) protection
- Firewall filter on me0 interface (control plane protection)
- Captive Portal Layer 2 interfaces
- Fallback authentication

#### High Availability

- External redundant power system option
- Link aggregation:
  - 802.3ad (LACP) support
    - Number of link aggregation groups (LAGs) supported: 32
    - Maximum number of ports per LAG: 8
  - LAG load sharing algorithm—bridged unicast traffic
    - IP: S/D MAC, S/D IP
    - TCP/UDP: S/D MAC, S/D IP, S/D port
    - Non-IP: S/D MAC

#### High Availability (continued)

- LAG sharing algorithm—routed unicast traffic
  - IP: S/DIP
  - TCP/UDP: S/D IP, S/D port
- $\cdot$  LAG load sharing algorithm—bridged multicast traffic
- IP: S/D MAC, S/D IP
  - TCP/UDP: S/D MAC, S/D IP, S/D port
  - Non-IP: S/D MAC
- LAG sharing algorithm—routed multicast traffic
  - IP: S/DIP
  - TCP/UDP: S/D IP, S/D port
- Tagged ports support in LAG
- Graceful Route Engine Switchover (GRES) for IGMP v1/v2/v3 snooping
- Non-stop Routing (OSPF v1/v2/v3, RIP/RIPng, BGP, BGP v6, ISIS, PIM)
- Non-Stop Software Upgrade (NSSU)

#### Quality of Service (QoS)

- Layer 2 QoS
- Layer 3 QoS
- Ingress policing: 1 rate 2 color
- Hardware queues per port: 8
- Scheduling methods (egress): Strict Priority (SP), SDWRR
- 802.1p, DiffServ code point (DSCP/IP) precedence trust and marking
- L2-L4 classification criteria, including Interface, MAC address, Ethertype, 802.1p, VLAN, IP address, DSCP/IP precedence, and TCP/UDP port numbers
- Congestion avoidance capabilities: Tail drop

#### Multicast

- IGMP snooping entries: 3,000
- IGMP snooping
- IGMP v1/v2/v3
- PIM-SM, PIM-SSM, PIM-DM
- VRF-Lite support for PIM and IBMP
- MLD v1/v2 snooping
- IGMP filter
- Multicast Source Discovery Protocol (MSDP)
- PIM for IPv6 multicast
- MBGP

#### Services and Manageability

- Junos OS CLI
- Web interface Junos Web support
- Out-of-band management: Serial, 10/100BASE-T Ethernet
- ASCII configuration
- Rescue configuration
- Configuration rollback
- Image rollback
- Element management tools: Junos Space Network Management Platform

- Real-Time Performance Monitoring (RPM)
- SNMP: v1, v2c, v3
- · Remote monitoring (RMON) (RFC 2819) Groups 1, 2, 3, 9
- Network Time Protocol (NTP)
- DHCP server
- DHCP client and DHCP proxy
- DHCP relay and helper
- VR-aware DHCP
- RADIUS authentication
- TACACS+ authentication
- SSHv2
- Secure copy
- HTTP/HTTPs
- DNS resolver
- System logging
- Temperature sensor
- · Configuration backup via FTP/secure copy
- sFlow
- Interface range
- Port profile associations
- Ethernet OAM link fault management (LFM)
- Uplink Failure Detection (UFD)
- EZ Touchless Provisioning using DHCP

#### Supported MIBs<sup>1</sup>

- RFC 2464 Transmission of IPv6 Packets over Ethernet
  Networks
- RFC 4862 IPv6 Stateless Address Autoconfiguration
- RFC 4443 ICMPv6 for the IPv6 Specification
- RFC 4213 Basic Transition Mechanisms for IPv6 Hosts and Routers
- RFC 1155 Structure of Management Information (SMI)
- · RFC 1157 SNMPv1
- RFC 1905 RFC 1907 SNMP v2c, SMIv2, and revised MIB-II
- RFC 2570-2575 SNMPv3, user-based security, encryption, and authentication
- RFC 2576 Coexistence between SNMP Version 1, Version 2, and Version 3
- RFC 1212, RFC 1213, RFC 1215 MIB-II, Ethernet-like MIB, and traps
- RFC 2578 SNMP Structure of Management Information MIB
- RFC 2579 SNMP textual conventions for SMIv2
- RFC 2925 Ping/traceroute MIB
- RFC 2665 Ethernet-like interface MIB
- RFC 1643 Ethernet MIB
- RFC 1493 Bridge MIB
- RFC 2096 IPv4 forwarding table MIB
- RFC 2011 SNMPv2 for IP using SMIv2
- RFC 2012 SNMPv2 for transmission control protocol using SMIv2
- RFC 2013 SNMPv2 for user datagram protocol using SMIv2
- RFC 2863 Interface MIB
- RFC 3413 SNMP application MIB

- RFC 3414 User-based security model for SNMPv3
- RFC 3415 View-based access control model for SNMP
- RFC 3621 PoE-MIB (PoE switches only)
- RFC 1724 RIPv2 MIB
- RFC 2863 Interface group MIB
- RFC 2819 RMON MIB
- RFC 2287 System application packages MIB
- RFC 4188 STP and extensions MIB
- RFC 4363 Definitions of managed objects for bridges with traffic classes, multicast filtering, and VLAN extensions
- RFC 2922 LLDP MIB
- · RFC 2328 OSPF v2
- RFC 5643 OSPF v3 MIB support
- RFC 1981 Path MTU discovery for IPv6
- · RFC 2460 IPv6 specification
- RFC 3484 Default address selection for IPv6
- RFC 4291 IPv6 addressing architecture
- RFC 4861 Neighbor discovery for IPv6
- IEEE 802.1ad Q-in-Q
- Draft blumenthal aes usm 08
- Draft reeder snmpv3 usm 3desede -00

#### Troubleshooting

- Debugging: CLI via console, telnet, or SSH
- · Diagnostics: Show and debug command statistics
- Traffic mirroring (port)
- Traffic mirroring (VLAN)
- Filter-based mirroring
- Mirroring destination ports per system: 1
- LAG port monitoring
- Multiple destination ports monitored to 1 mirror (N:1)
- Maximum number of mirroring sessions: 1
- Mirroring to remote destination (over L2): 1 destination VLAN
- IP tools: Extended ping and trace
- · Juniper Networks commit and rollback

#### Safety Certifications

- UL-UL60950-1 (First Edition)
- C-UL to CAN/CSA 22.2 No.60950-1 (First Edition)
- TUV/GS to EN 60950-1, Amendment A1-A4, A11
- · CB-IEC60950-1, all country deviations

#### Electromagnetic Compatibility Certifications

- FCC 47CFR Part 15 Class A
- EN 55022 Class A
- ICES-003 Class A
  - VCCI Class A
- AS/NZS CISPR 22 Class A
- CISPR 22 Class A
- EN 55024
- EN 300386
- CE

#### Telecom Quality Management

• TL9000

#### Environmental

• Reduction of Hazardous Substances (ROHS) 6

#### Telco

• CLEI code

#### FIPS

• FIPS 140-2 Level 1

#### Noise Specifications

 Noise measurements based on operational tests taken from bystander position (front) and performed at 23° C in compliance with ISO 7779.

Table 4: Noise Test Results

| Model      | Acoustics Noise (DBA) |
|------------|-----------------------|
| EX3300-24T | 45.2                  |
| EX3300-48T | 41.2                  |
| EX3300-24P | 45.4                  |
| EX3300-48P | 42.8                  |

## Juniper Networks Service and Support

Juniper Networks is the leader in performance-enabling services that are designed to accelerate, extend, and optimize your high-performance network. Our services allow you to maximize operational efficiency while reducing costs and minimizing risk, achieving a faster time to value for your network. Juniper Networks ensures operational excellence by optimizing the network to maintain required levels of performance, reliability, and availability. For more details, please visit <u>www.juniper.net/us/en/products-services</u>.

## Ordering Information

| Product Number     | Description  |  |  |
|--------------------|--|--|--|
| Switches           |  |  |  |
| EX3300-48P         | EX3300 48-port 10/100/1000BASE-T<br>(48 PoE+ ports) with 4 SFP+ uplink ports<br>(optics not included)  |  |  |
| EX3300-24P         | EX3300 24-port 10/100/1000BASE-T<br>(24 PoE+ ports) with 4 SFP+ uplink ports<br>(optics not included)  |  |  |
| EX3300-48T         | EX3300 48-port 10/100/1000BASE-T with<br>4 SFP+ uplink ports (optics not included)   |  |  |
| EX3300-48T-BF      | EX3300 48-port 10/100/1000BASE-T with<br>4 SFP+ uplink ports (optics not included),<br>back-to-front cooling   |  |  |
| EX3300-24T         | EX3300 24-port 10/100/1000BASE-T with<br>4 SFP+ uplink ports (optics not included)   |  |  |
| EX3300-24T-DC      | EX3300 24-port 10/100/1000BASE-T with<br>4 SFP+ uplink ports (optics not included)<br>and internal DC power supply   |  |  |
| Accessories        |  |  |  |
| EX-RPS-PWR-930-AC  | External redundant power system (RPS) for<br>power supply and power feed redundancy;<br>includes one RPS cable and one 930 W AC<br>power supply (shipped separately) |  |  |
| EX-4PST-RMK        | Adjustable 4-post rack-mount kit for<br>EX2200, EX3200, EX3300, and EX4200   |  |  |
| EX-RMK             | Rack-mount kit for EX2200, EX3200,<br>EX3300, and EX4200   |  |  |
| EX-WMK-BFL         | EX4200, EX3200, EX3300, and EX2200 wall-mount kit with baffle  |  |  |
| CBL-EX-PWR-C13-AU  | AC power cable, Australia (10 A/250 V, 2.5 m)  |  |  |
| CBL-EX-PWR-C13-C14 | AC power cable, patch cord (10 A/250 V,<br>2.5 m) for EU only  |  |  |
| CBL-EX-PWR-C13-CH  | AC power cable, China (10 A/250 V, 2.5 m)  |  |  |
| CBL-EX-PWR-C13-EU  | AC power cable, Europe (10 A/250 V, 2.5 m)   |  |  |
| CBL-EX-PWR-C13-IT  | AC power cable, Italy (10 A/250 V, 2.5 m)  |  |  |
| CBL-EX-PWR-C13-JP  | AC power cable, Japan (12 A/125 V, 2.5 m)  |  |  |
| CBL-EX-PWR-C13-KR  | AC power cable, Korea (10 A/250 V, 2.5 m)  |  |  |
| CBL-EX-PWR-C13-SZ  | AC power cable, Switzerland (10 A/250 V,<br>2.5 m)   |  |  |
| CBL-EX-PWR-C13-UK  | AC power cable, UK (10 A/250 V, 2.5 m)   |  |  |
| CBL-EX-PWR-C13-US  | AC power cable, US (13 A/125 V, 2.5 m)   |  |  |

| Product Number     | Description   |
|--------------------|---|
| Feature Licenses   |   |
| EX-24-EFL          | Enhanced Feature License for EX3300-<br>24P, EX3300-24T and EX3300-24T-DC<br>switches includes licenses for IPv4 routing<br>(OSPF v1/v2, IGMP v1/v2/v3, PIM, VRRP,<br>BFD, IPv4 Virtual Router support and<br>Q-in-Q) and IPv6 routing (OSPF v3, VRRP<br>v6, VR support for unicast and filter<br>based forwarding—FBF and PIM).  |
| EX-48-EFL          | Enhanced Feature License for EX3300-<br>48P, EX3300-48T and EX3300-48T-BF<br>switches includes licenses for IPv4 routing<br>(OSPF v1/v2, IGMP v1/v2/v3, PIM, VRRP,<br>BFD, IPv4 Virtual Router support and<br>Q-in-Q) and IPv6 routing (OSPF v3, VRRP<br>v6, VR support for unicast and filter<br>based forwarding—FBF, and PIM). |
| EX-24-AFL          | Advanced Feature License for EX3300-<br>24P, EX3300-24T and EX3300-24T-<br>DC switches includes license for BGP/<br>MBGP, Virtual Router running BGP, and<br>IPv6 routing protocols (BGP v6, MBGP).<br>Requires purchase of EFL.  |
| EX-48-AFL          | Advanced Feature License for EX3300-<br>48P, EX3300-48T and EX3300-48T-<br>BF switches includes license for BGP/<br>MBGP, Virtual Router running BGP, and<br>IPv6 routing protocols (BGP v6, MBGP).<br>Requires purchase of EFL.  |
| Optics             |   |
| EX-SFP-10GE-DAC-1M | SFP+ 10-Gigabit Ethernet Direct Attach<br>Copper (twinax copper cable), 1 m   |
| EX-SFP-10GE-DAC-3M | SFP+ 10-Gigabit Ethernet Direct Attach<br>Copper (twinax copper cable), 3 m   |
| EX-SFP-10GE-DAC-5M | SFP+ 10-Gigabit Ethernet Direct Attach<br>Copper (twinax copper cable), 5 m   |
| EX-SFP-10GE-DAC-7M | SFP+ 10-Gigabit Ethernet Direct Attach<br>Copper (twinax copper cable), 7 m   |
| EX-SFP-10GE-ER     | SFP+ 10GBASE-ER 10-Gigabit Ethernet<br>Optics, 1,550 nm for 40 km transmission<br>on SMF  |
| EX-SFP-10GE-LR     | SFP+ 10GBASE-LR 10-Gigabit Ethernet<br>Optics, 1,310 nm for 10 km transmission on<br>single-mode fiber-optic (SMF)  |
| EX-SFP-10GE-LRM    | SFP+ 10-Gigabit Ethernet LRM Optics, 1,310<br>nm for 220 m transmission on multimode<br>fiber-optic (MMF)   |
| EX-SFP-10GE-SR     | SFP+ 10GBASE-SR 10-Gigabit Ethernet<br>Optics, 850 nm for up to 300 m<br>transmission on MMF  |
| EX-SFP-10GE-USR    | SFP+ 10-Gigabit Ethernet Ultra Short<br>Reach Optics, 850 nm for 10 m on OM1, 20<br>m on OM2, 100 m on OM3 multimode fiber  |
| EX-SFP-1GE-LX      | SFP 1000BASE-LX Gigabit Ethernet Optics,<br>1,310 nm for 10 km transmission on SMF  |
| EX-SFP-1GE-LX40K   | SFP 1000BASE-LX Gigabit Ethernet Optics,<br>1,310 nm for 40 km transmission on SMF  |
| EX-SFP-1GE-SX      | SFP 1000BASE-SX Gigabit Ethernet Optics,<br>850 nm for up to 550 m transmission on<br>MMF   |

| Product Number     | Description   |
|--------------------|---|
| EX-SFP-1GE-LH      | SFP 1000BASE-LH Gigabit Ethernet Optics,<br>1,550 nm for 70 km transmission on SMF                                    |
| EX-SFP-1GE-T       | SFP 10/100/1000BASE-T Copper<br>Transceiver Module for up to 100 m<br>transmission on Category 5                      |
| EX-SFP-GE10KT13R14 | SFP 1000BASE-BX Gigabit Ethernet<br>Optics, Tx 1,310 nm/Rx 1,490 nm for 10 km<br>transmission on single strand of SMF |
| EX-SFP-GE10KT13R15 | SFP 1000BASE-BX Gigabit Ethernet<br>Optics, Tx 1,310 nm/Rx 1,550 nm for 10 km<br>transmission on single strand of SMF |
| EX-SFP-GE10KT14R13 | SFP 1000BASE-BX Gigabit Ethernet<br>Optics, Tx 1,490 nm/Rx 1,310 nm for 10 km<br>transmission on single strand of SM  |
| EX-SFP-GE10KT15R13 | SFP 1000BASE-BX Gigabit Ethernet<br>Optics, Tx 1,550 nm/Rx 1,310 nm for 10 km<br>transmission on single strand of SMF |
| EX-SFP-GE40KT13R15 | SFP 1000BASE-BX Gigabit Ethernet<br>Optics, Tx 1,310 nm/Rx 1,550 nm for 40 km<br>transmission on single strand of SMF |
| EX-SFP-GE40KT15R13 | SFP 1000BASE-BX Gigabit Ethernet<br>Optics, Tx 1,550 nm/Rx 1,310 nm for 40 km<br>transmission on single strand of SMF |

## About Juniper Networks

Juniper Networks challenges the status quo with products, solutions and services that transform the economics of networking. Our team co-innovates with customers and partners to deliver automated, scalable and secure networks with agility, performance and value. Additional information can be found at Juniper Networks or connect with Juniper on Twitter and Facebook.

#### Corporate and Sales Headquarters

Juniper Networks, Inc. 1133 Innovation Way Sunnyvale, CA 94089 USA Phone: 888.JUNIPER (888.586.4737) or +1.408.745.2000 Fax: +1.408.745.2100 www.juniper.net

#### APAC and EMEA Headquarters

Juniper Networks International B.V. Boeing Avenue 240 1119 PZ Schiphol-Rijk Amsterdam, The Netherlands Phone: +31.0.207.125.700 Fax: +31.0.207.125.701

Copyright 2016 Juniper Networks, Inc. All rights reserved. Juniper Networks, the Juniper Networks logo, and Junos are registered trademarks of Juniper Networks, Inc. in the United States and other countries. All other trademarks, service marks, registered marks, or registered service marks are the property of their respective owners. Juniper Networks assumes no responsibility for any inaccuracies in this document. Juniper Networks

reserves the right to change, modify, transfer, or otherwise revise this publication without notice.



